

ACCUMULATOR TABLE GENTLE EGG TRANSFER ACCUMULATOR TABLE



# OVERVIEW

Our accumulator table offers increased flexibility in directing eggs into the grading machines from any egg conveying system. All accumulator tables are custom built to order to fit your specific sizing needs.

# FEATURES

- Custom lengths and widths available in 6-in increments
- Custom configurations available (L shape or split tables)
- Available in heights from 36 54 inches
- Heavy-duty stainless steel construction
- Meets USDA requirements

#### Fully adjustable transfer plate

Adjustable design offers vertical and horizontal position adjustment as well as angular pitch adjustment to ensure a safe transfer for your eggs.

## Rigid design

The side sheets are constructed with heavy-gauge stainless steel and the modular frame is constructed with 2 inch heavy-gauge stainless steel tubing.

### Leg supports

The 2 inch heavy-gauge steel legs are firmly locked together offering a structurally rigid frame while the adjustable feet allow for easy leveling of the table.

### UHMW Runners

The interlocking belt slides on the UHMW runners allowing a smooth and efficient egg transport.

## Diverter arms

Heavy-duty stainless steel diverter arms with quick release and locking tooling facilitate easy adjustment by simply pushing each arm to the desired position to meet your specific needs. Managana a

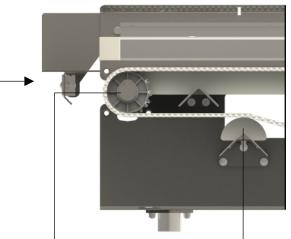
#### Interlocking belt

\_The USDA approved belt is made of polypropylene and is self-tensioning. It is available in gray, white and blue.

Side Profile Lower bed design

Improved lower bed design to optimize catenary sag for more consistent tensioning.

Enlarged view



Solid round idler / drive shaft Keyed precision machined solid round shaft for added strength and longevity.

Snub roller Ensures a full 180° belt wrap around sprocket to eliminate risk of belt skipping.



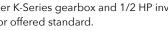
Bearings Maintenance-free and easy to replace UHMW bearings.

Access ports Openings on the side sheets offer easy entry for cleaning.




Washdown Gearbox and Motor

Stober K-Series gearbox and 1/2 HP inverter duty motor offered standard.








"LUBING's accumulator tables are built like a tank, and I doubt we'll ever need to replace it."

**Greg Davis** Grader facility maintenance supervisor, Rose Acre Farms







Josh Bandy Conveyor Sales Manager 423-716-0181 jbandy@lubingusa.com





